2021 UMVRDC Annual Regional Survey

This document is made available electronically by the Minnesota Legislative Reference Library as part of an ongoing digital archiving project. https://www.lrl.mn.gov

Q1 Name?

Answered: 101 Skipped: 20

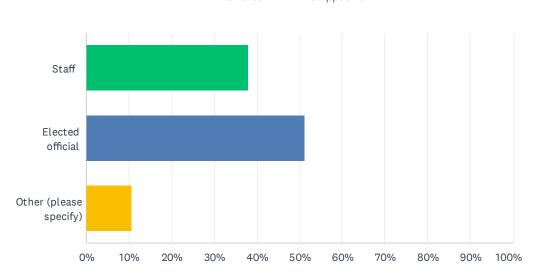
#	RESPONSES	DATE
1	Willie Morales	12/22/2021 4:36 PM
2	JEFF STAGER	12/21/2021 1:20 PM
3	Val H	12/21/2021 12:59 PM
4	Jill Kemen	12/21/2021 8:35 AM
5	Glen Kack	12/20/2021 10:12 PM
6	j	12/20/2021 5:05 PM
7	Ron Antony	12/20/2021 5:02 PM
8	Amy Hiedeman	12/20/2021 9:30 AM
9	Karen Trost	12/18/2021 12:29 PM
10	Lacy Joyce	12/18/2021 10:58 AM
11	Marion Goetsch	12/17/2021 1:20 PM
12	Eda	12/16/2021 8:24 PM
13	Tom walsh	12/16/2021 8:57 AM
14	Brian Joseph Doom	12/15/2021 5:44 PM
15	Mark Schreck	12/15/2021 4:21 PM
16	Dave Nordaune	12/15/2021 3:58 PM
17	Rich Schneider	12/15/2021 3:54 PM
18	Jeff Klages	12/14/2021 8:39 PM
19	Janet Stock	12/14/2021 1:50 PM
20	Gail R. Brehmer	12/14/2021 12:16 PM
21	Moonshine Township	12/13/2021 9:54 AM
22	Paul Maas Odessa Township	12/12/2021 10:39 PM
23	Gary Hendrickx	12/11/2021 11:39 AM
24	Ted Nelson	12/9/2021 8:18 AM
25	Clark Anderson	12/8/2021 5:02 PM
26	Todd Larson	12/8/2021 4:15 PM
27	Thomas Moe	12/8/2021 3:04 PM
28	Sam Muntean	12/8/2021 11:48 AM
29	Rich Hagen	12/8/2021 10:35 AM
30	craig giles	12/8/2021 7:34 AM
31	Matt	12/8/2021 12:13 AM
22	Charlie Prestholdt	12/7/2021 10:55 PM
32		

34	mike adelman	12/7/2021 8:23 PM
35	Aaron Koosmann	12/7/2021 7:46 PM
36	william stallman	12/7/2021 6:26 PM
37	Bill pauling	12/7/2021 4:17 PM
38	Eva Adler	12/7/2021 4:06 PM
39	Ryan Nielsen	12/7/2021 2:27 PM
40	Jeffrey Higgins	12/7/2021 1:37 PM
41	Julie Critz	12/7/2021 1:27 PM
42	Gary Johnson	12/7/2021 1:23 PM
43	Kim Harkema	12/7/2021 12:22 PM
44	Rob Wolfington	12/7/2021 11:29 AM
45	Terry Dale	12/7/2021 11:12 AM
46	Brian Samuelson	12/7/2021 10:58 AM
47	Carman Mills	12/7/2021 10:53 AM
48	Marvin Garbe	12/7/2021 10:08 AM
49	Casey Namken Yellow Medicine Investigator/EM Director	12/7/2021 10:00 AM
50	Maureen Heinecke	12/7/2021 9:56 AM
51	Robert Wolfington III	12/7/2021 9:34 AM
52	Chief Sedrick Borsgard	12/7/2021 9:29 AM
53	Brett T. Buer	12/7/2021 9:27 AM
54	Julie Alsum	12/7/2021 9:18 AM
55	Rick Stulz	12/7/2021 9:10 AM
56	Kimberly Saterbak	12/7/2021 9:07 AM
57	Edward pederson	12/7/2021 9:06 AM
58	Angie Djonne	12/7/2021 9:05 AM
59	Darren Wilke	12/6/2021 2:12 PM
60	Hillary Tweed	12/6/2021 11:13 AM
61	Angela Leppke	12/5/2021 7:28 PM
62	Jim Schmaedeka	12/4/2021 1:10 PM
63	Dona Greiner	12/3/2021 12:47 PM
64	Ian D. Hodge	12/3/2021 12:40 PM
65	Kim Sandry	12/3/2021 12:05 PM
66	Jeremy Gilb	12/3/2021 7:20 AM
67	Dean Jensen	12/2/2021 7:21 PM
68	Randy Hanson	12/2/2021 6:38 PM
69	Rm	12/2/2021 5:41 PM
70	Steve	12/2/2021 4:08 PM
71	Marlene	12/2/2021 4:01 PM

20	021 UMVRDC Annual Regional Survey	SurveyMonkey
72	David Hansen	12/2/2021 1:18 PM
73	Pam Rud	12/2/2021 1:08 PM
74	John Cole	12/2/2021 1:08 PM
75	Troy Bruflat	12/2/2021 1:04 PM
76	She Fritz	12/2/2021 12:55 PM
77	Stephanie Heinzig	12/2/2021 12:13 PM
78	Michele	12/2/2021 11:50 AM
79	City of Benson	12/2/2021 11:21 AM
80	х	12/2/2021 11:20 AM
81	Appleton Township	12/2/2021 11:19 AM
82	Wade McKittrick	12/2/2021 11:16 AM
83	Eric Rudningen	12/2/2021 10:17 AM
84	Nathan N Schmidt	12/2/2021 9:59 AM
85	Terry Overlander	12/2/2021 9:54 AM
86	Ben	12/2/2021 9:52 AM
87	Kevin Schaefer	12/2/2021 9:46 AM
88	Karla Perkins	12/2/2021 9:46 AM
89	Christopher Webb	12/2/2021 9:36 AM
90	Becca Schrupp	12/2/2021 9:30 AM
91	Kathryn Roberts	12/2/2021 9:29 AM
92	Scott Peterson	12/2/2021 9:28 AM
93	Danny Larson	12/2/2021 9:27 AM
94	Amanda Ness	12/2/2021 9:24 AM
95	Chance Haugen	12/2/2021 9:12 AM
96	Shane Ayres	12/2/2021 9:12 AM
97	Angie Steinbach	12/2/2021 9:11 AM
98	Dalen Roe	12/2/2021 9:09 AM
99	Laura Ostlie	12/2/2021 9:08 AM
100	Thomas L. Nelson	12/2/2021 9:07 AM
101	Greg Basta	12/2/2021 9:02 AM

Q2 Are you staff or an elected official?

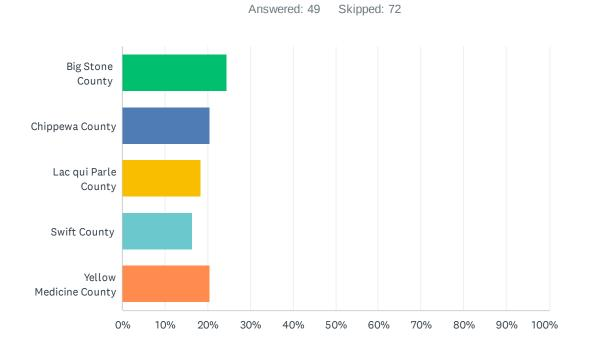
Answered: 121 Skipped: 0



ANSWER CHOICES	RESPONSES	
Staff	38.02%	46
Elected official	51.24%	62
Other (please specify)	10.74%	13
TOTAL		121

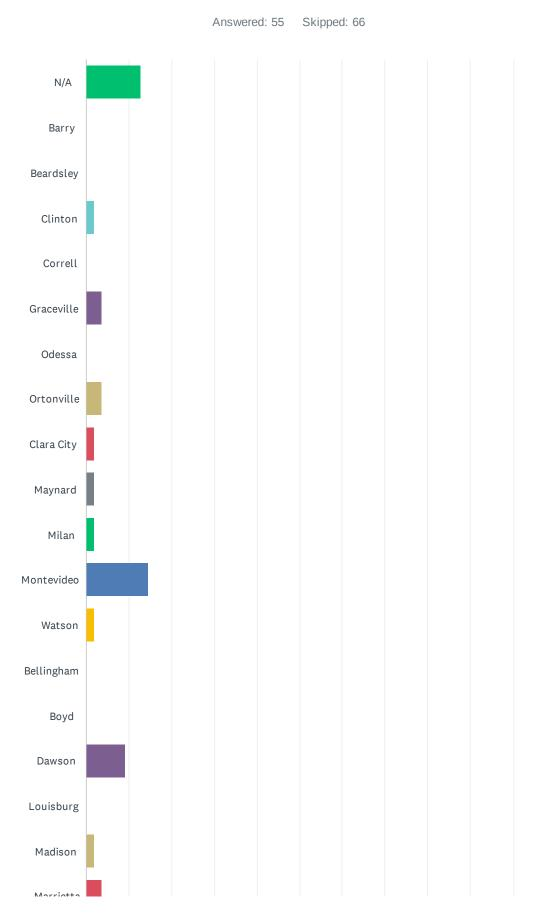
#	OTHER (PLEASE SPECIFY)	DATE
1	Elected official	12/17/2021 1:20 PM
2	Board selected	12/16/2021 8:24 PM
3	Prairie Five Employee	12/9/2021 8:18 AM
4	Appointed to Appleton EDA	12/8/2021 3:04 PM
5	volunteer	12/8/2021 12:36 PM
6	Appointed member to EDA	12/7/2021 10:08 AM
7	Community Member	12/7/2021 9:56 AM
8	Elected county attorney and appointed city attorney	12/7/2021 9:10 AM
9	Clerk	12/2/2021 1:08 PM
10	EDA President	12/2/2021 12:55 PM
11	Serve on Benson EDA and Planning Commission, County RDA	12/2/2021 12:13 PM
12	Appointed	12/2/2021 11:57 AM
13	Dawson Chamber Director	12/2/2021 9:54 AM

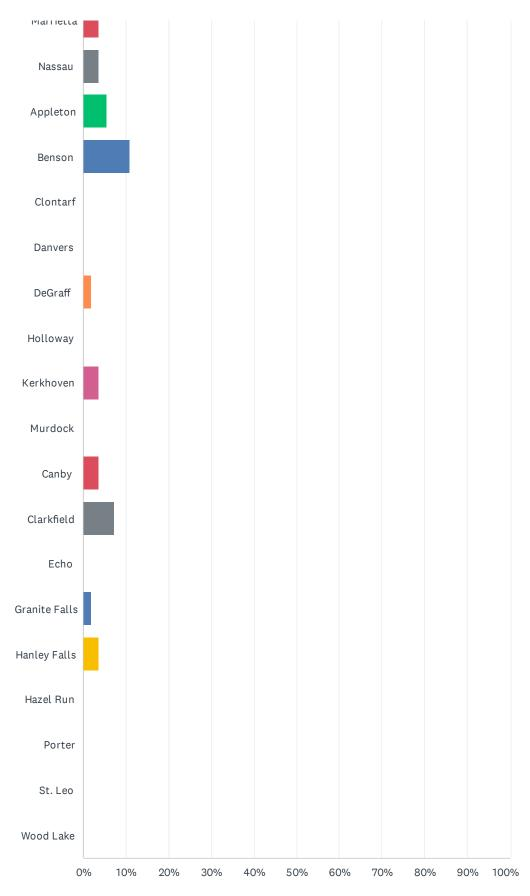
Q3 If you represent a County, choose from the following.



ANSWER CHOICES	RESPONSES	
Big Stone County	24.49%	12
Chippewa County	20.41%	10
Lac qui Parle County	18.37%	9
Swift County	16.33%	8
Yellow Medicine County	20.41%	10
TOTAL		49

Q4 If you represent a City, choose from the following.





ANSWER CHOICES	RESPONSES	
N/A	12.73%	7
Barry	0.00%	0
Beardsley	0.00%	0
Clinton	1.82%	1
Correll	0.00%	0
Graceville	3.64%	2
Odessa	0.00%	0
Ortonville	3.64%	2
Clara City	1.82%	1
Maynard	1.82%	1
Milan	1.82%	1
Montevideo	14.55%	8
Watson	1.82%	1
Bellingham	0.00%	0
Boyd	0.00%	0
Dawson	9.09%	5
Louisburg	0.00%	0
Madison	1.82%	1
Marrietta	3.64%	2
Nassau	3.64%	2
Appleton	5.45%	3
Benson	10.91%	6
Clontarf	0.00%	0
Danvers	0.00%	0
DeGraff	1.82%	1
Holloway	0.00%	0
Kerkhoven	3.64%	2
Murdock	0.00%	0
Canby	3.64%	2
Clarkfield	7.27%	4
Echo	0.00%	0
Granite Falls	1.82%	1

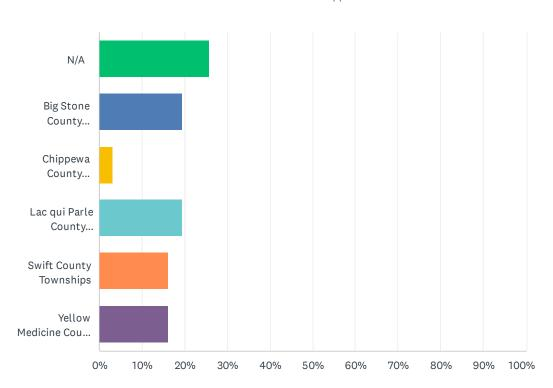
2021 UMVRDC Annual Regional Survey

SurveyMonkey

Hanley Falls Hazel Run	3.64% 	2_0_
Porter	0.00%	0
St. Leo	0.00%	0
Wood Lake	0.00%	0
TOTAL		55

Q5 If you represent a Township, choose from the following.

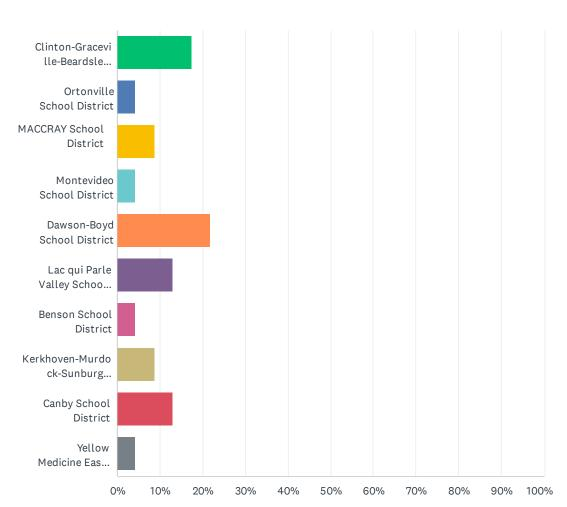




ANSWER CHOICES	RESPONSES	
N/A	25.81%	8
Big Stone County Townships	19.35%	6
Chippewa County Townships	3.23%	1
Lac qui Parle County Townships	19.35%	6
Swift County Townships	16.13%	5
Yellow Medicine County Townships	16.13%	5
TOTAL		31

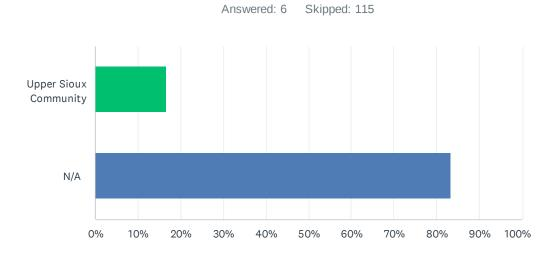
Q6 If you represent a School District, choose from the following.





ANSWER CHOICES	RESPONSES	
Clinton-Graceville-Beardsley School District	17.39%	4
Ortonville School District	4.35%	1
MACCRAY School District	8.70%	2
Montevideo School District	4.35%	1
Dawson-Boyd School District	21.74%	5
Lac qui Parle Valley School District	13.04%	3
Benson School District	4.35%	1
Kerkhoven-Murdock-Sunburg School District	8.70%	2
Canby School District	13.04%	3
Yellow Medicine East School District	4.35%	1
TOTAL		23

Q7 If you represent a Tribal jurisdiction, please choose the following.



ANSWER CHOICES	RESPONSES	
Upper Sioux Community	16.67%	1
N/A	83.33%	5
TOTAL		6

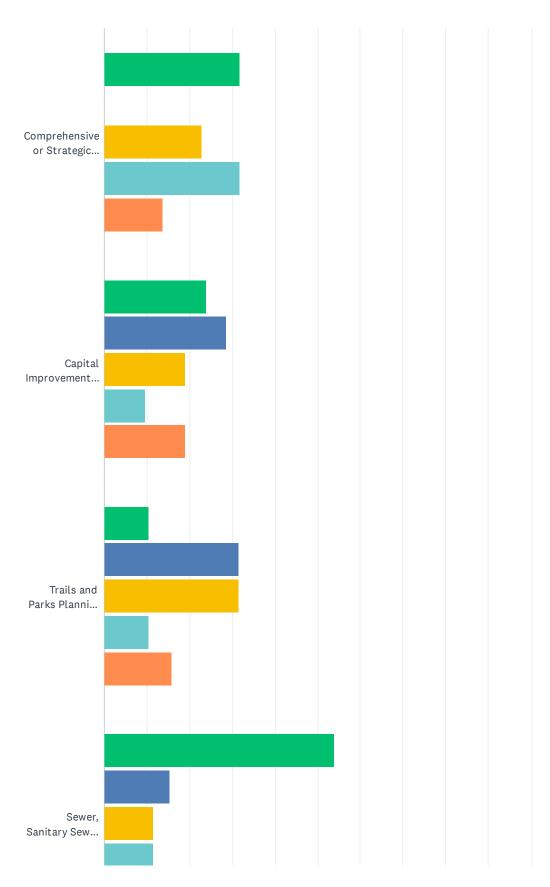
Q8 If you represent the Region, or any other entity, please note below:

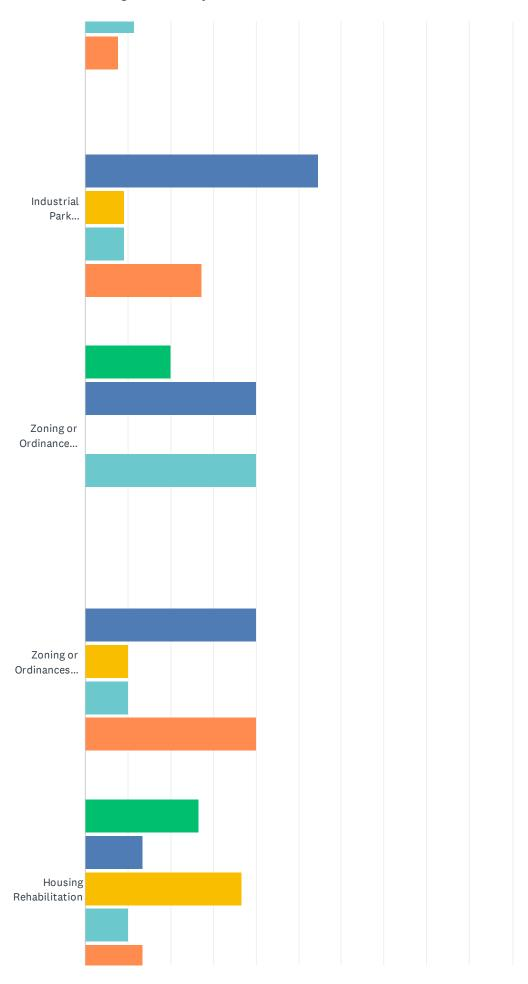
Answered: 9 Skipped: 112

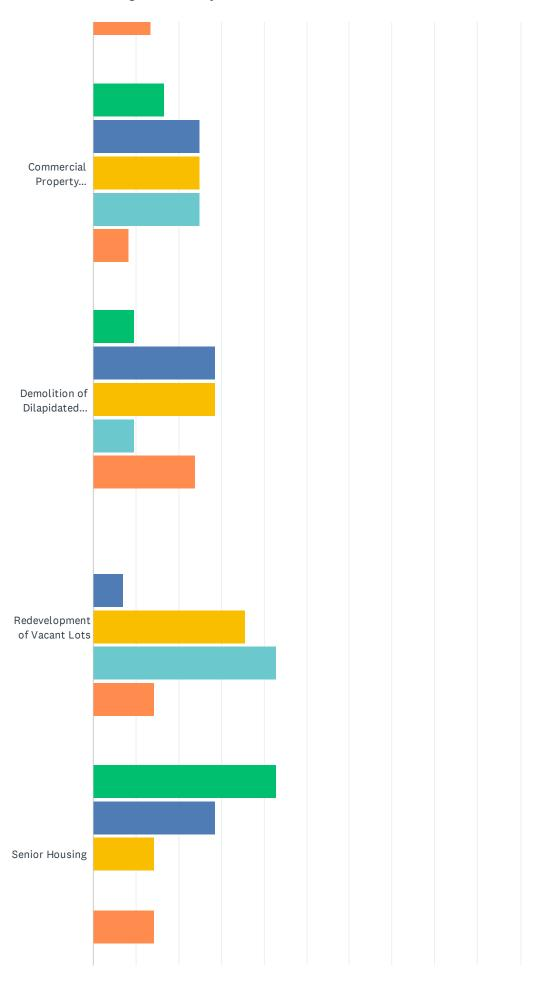
#	RESPONSES	DATE
1	Canby	12/20/2021 10:12 PM
2	Countryside Public Health	12/18/2021 10:58 AM
3	We serve region 6w with a lot of services	12/9/2021 8:18 AM
4	Chippewa commissioner district 4	12/7/2021 4:17 PM
5	Lac qui Parle County	12/7/2021 9:10 AM
6	Canby Community Hospital District	12/5/2021 7:28 PM
7	Dawson EDA	12/2/2021 1:18 PM
8	Ortonville EDA Big Stone Area Growth	12/2/2021 11:57 AM
9	N/A	12/2/2021 9:11 AM

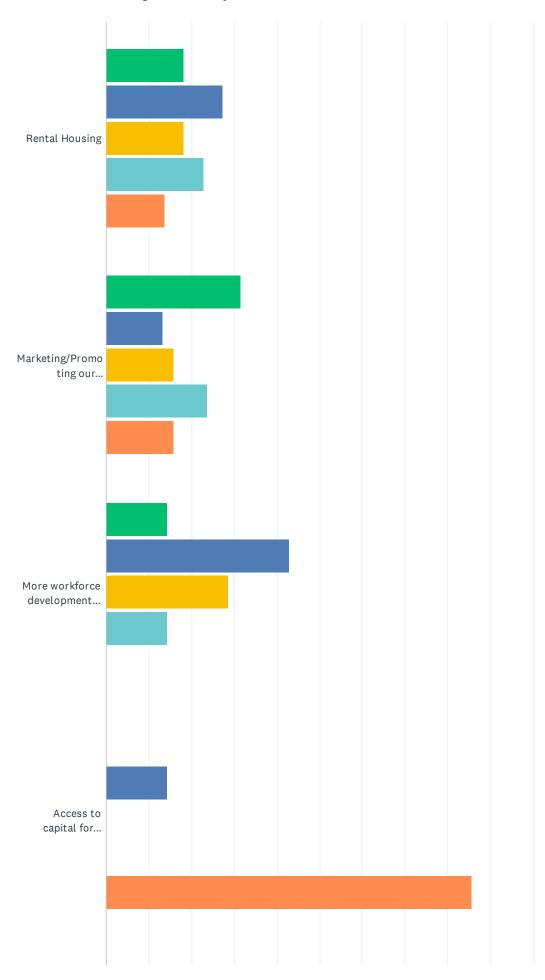
Q9 Please identify your top five (5) priorities for the upcoming year.

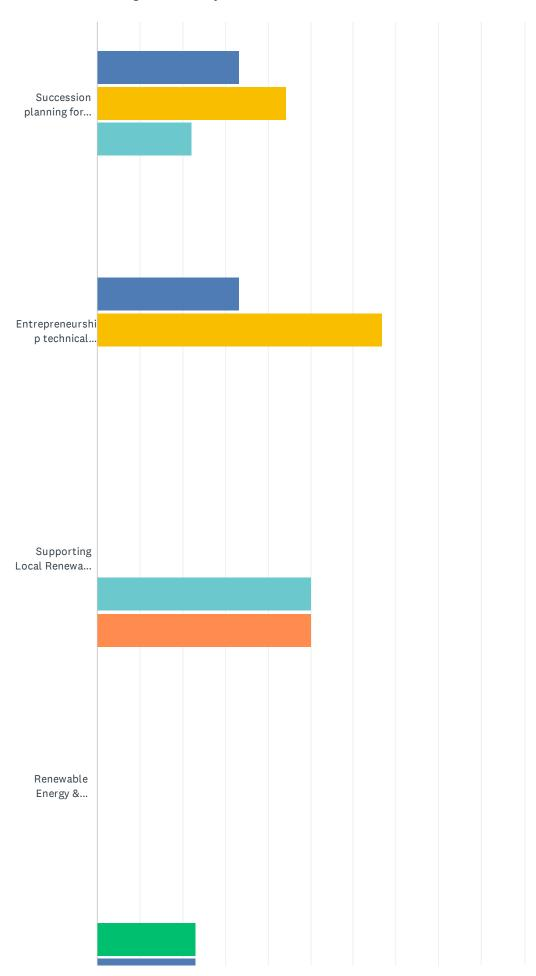


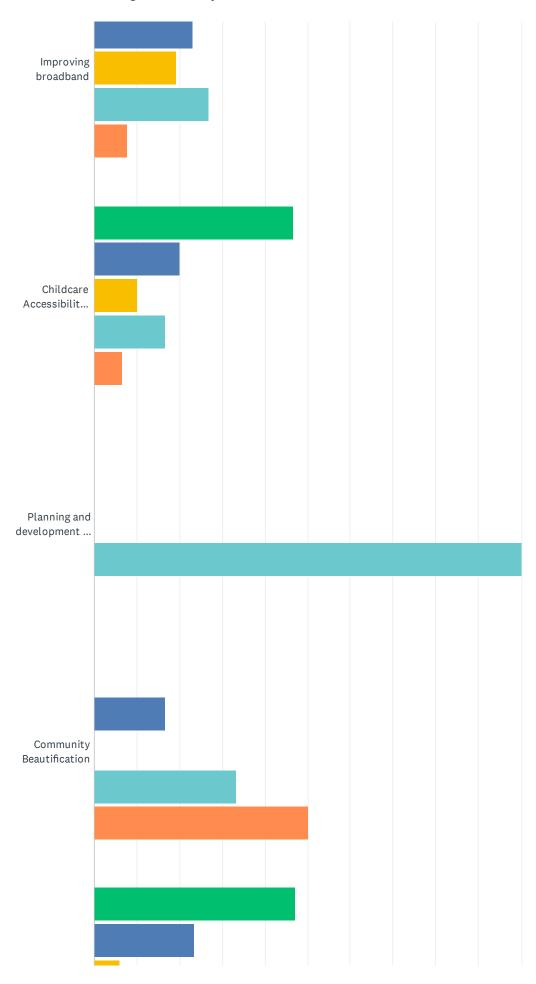


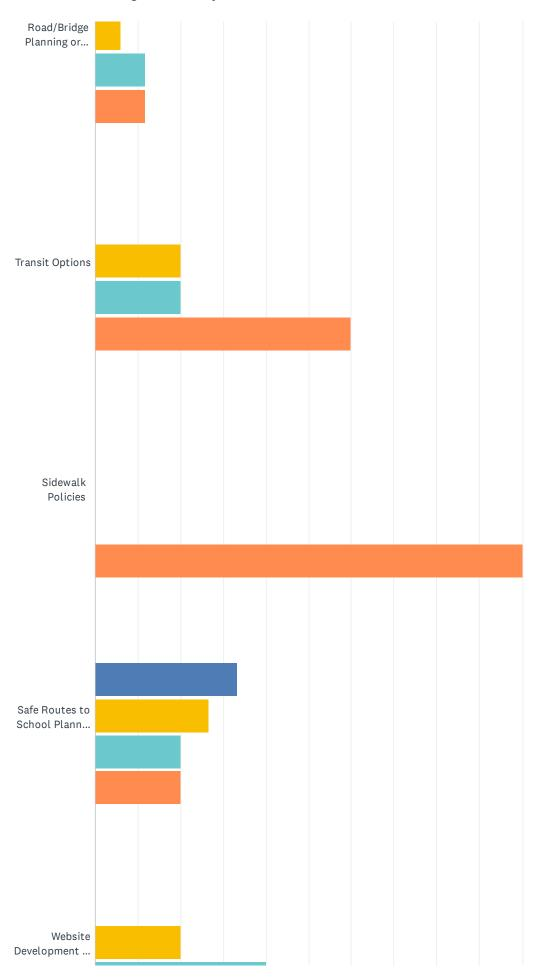


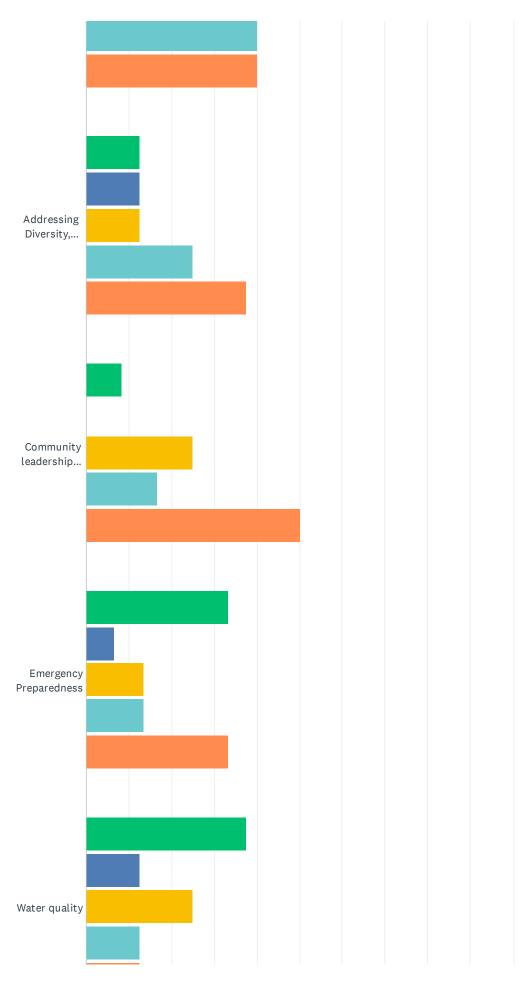


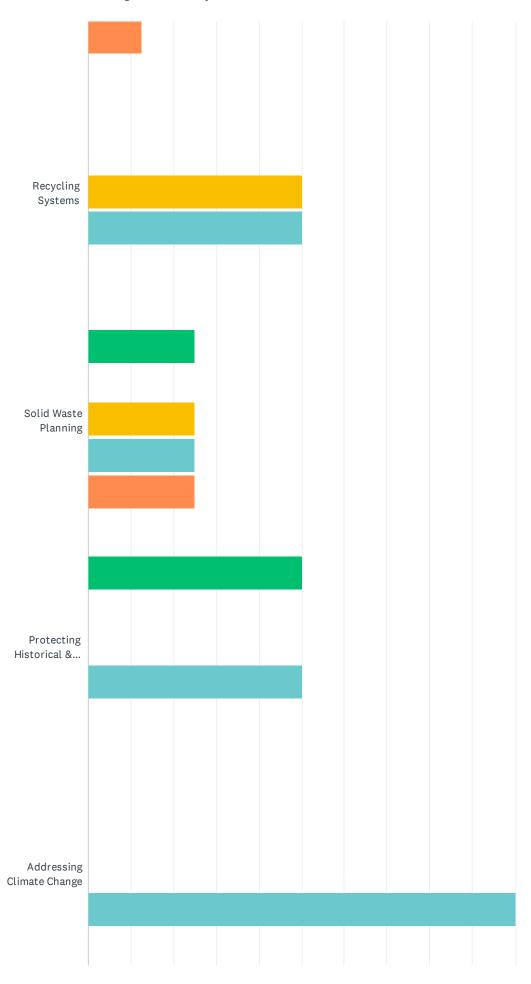


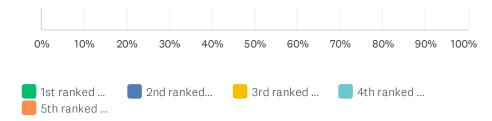










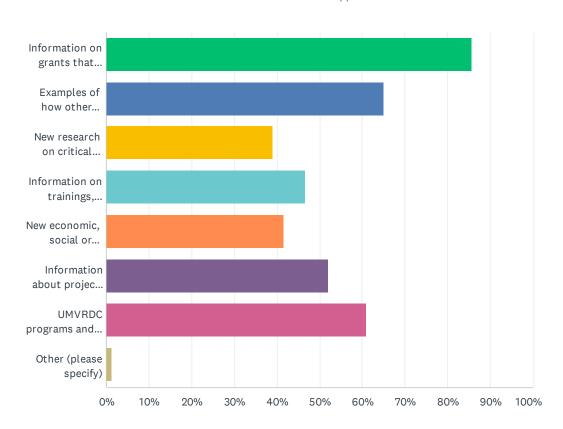


	1ST RANKED PRIORITY	2ND RANKED PRIORITY	3RD RANKED PRIORITY	4TH RANKED PRIORITY	5TH RANKED PRIORITY	TOTAL	WEIGHTED AVERAGE
Comprehensive or Strategic Planning	31.82% 7	0.00%	22.73% 5	31.82% 7	13.64% 3	22	3.05
Capital Improvement Planning	23.81% 5	28.57%	19.05% 4	9.52%	19.05% 4	21	3.29
Trails and Parks Planning or Funding	10.53% 2	31.58%	31.58%	10.53%	15.79% 3	19	3.11
Sewer, Sanitary Sewer, Storm Water, Drinking Water Infrastructure Planning or Funding	53.85% 14	15.38% 4	11.54%	11.54%	7.69%	26	3.96
Industrial Park Infrastructure Planning or Funding	0.00%	54.55% 6	9.09%	9.09%	27.27%	11	2.91
Zoning or Ordinance Enforcement	20.00%	40.00%	0.00%	40.00%	0.00%	5	3.40
Zoning or Ordinances Review or Updating	0.00%	40.00%	10.00%	10.00%	40.00%	10	2.50
Housing Rehabilitation	26.67% 8	13.33%	36.67% 11	10.00%	13.33%	30	3.30
Commercial Property Rehabilitation	16.67% 2	25.00%	25.00%	25.00%	8.33% 1	12	3.17
Demolition of Dilapidated Housing & Commercial Properties	9.52% 2	28.57%	28.57%	9.52%	23.81%	21	2.90
Redevelopment of Vacant Lots	0.00%	7.14%	35.71% 5	42.86% 6	14.29%	14	2.36
Senior Housing	42.86% 3	28.57%	14.29% 1	0.00%	14.29% 1	7	3.86
Rental Housing	18.18% 4	27.27% 6	18.18% 4	22.73% 5	13.64%	22	3.14
Marketing/Promoting our Community/Area to Attract New Residents, Visitors, and Workforce.	31.58% 12	13.16% 5	15.79% 6	23.68%	15.79% 6	38	3.21
More workforce development training	14.29% 1	42.86% 3	28.57%	14.29% 1	0.00%	7	3.57
Access to capital for business development	0.00%	14.29% 1	0.00%	0.00%	85.71% 6	7	1.43
Succession planning for local businesses	0.00%	33.33%	44.44% 4	22.22%	0.00%	9	3.11
Entrepreneurship technical assistance	0.00%	33.33% 1	66.67% 2	0.00%	0.00%	3	3.33
Supporting Local Renewable Energy Options	0.00%	0.00%	0.00%	50.00% 1	50.00%	2	1.50
Renewable Energy & Efficiency for Public Buildings	0.00%	0.00%	0.00%	0.00%	0.00%	0	0.00
Improving broadband	23.08%	23.08%	19.23% 5	26.92% 7	7.69%	26	3.27
Childcare Accessibility & Affordability	46.67% 14	20.00%	10.00%	16.67% 5	6.67%	30	3.83

Planning and development for more public art	0.00%	0.00%	0.00%	100.00% 1	0.00%	1	2.00
Community Beautification	0.00%	16.67% 1	0.00%	33.33%	50.00%	6	1.83
Road/Bridge Planning or Funding	47.06% 8	23.53%	5.88% 1	11.76% 2	11.76% 2	17	3.82
Transit Options	0.00%	0.00%	20.00%	20.00%	60.00%	5	1.60
Sidewalk Policies	0.00%	0.00%	0.00%	0.00%	100.00%	2	1.00
Safe Routes to School Planning or Implementation	0.00%	33.33% 5	26.67% 4	20.00%	20.00%	15	2.73
Website Development or Updating	0.00%	0.00%	20.00%	40.00%	40.00%	5	1.80
Addressing Diversity, Equity & Inclusion	12.50% 1	12.50% 1	12.50% 1	25.00% 2	37.50% 3	8	2.38
Community leadership training	8.33% 1	0.00%	25.00% 3	16.67%	50.00%	12	2.00
Emergency Preparedness	33.33% 5	6.67% 1	13.33%	13.33%	33.33%	15	2.93
Water quality	37.50% 3	12.50% 1	25.00% 2	12.50%	12.50%	8	3.50
Recycling Systems	0.00%	0.00%	50.00% 1	50.00%	0.00%	2	2.50
Solid Waste Planning	25.00% 1	0.00%	25.00% 1	25.00% 1	25.00% 1	4	2.75
Protecting Historical & Cultural Assets	50.00% 1	0.00%	0.00%	50.00%	0.00%	2	3.50
Addressing Climate Change	0.00%	0.00%	0.00%	100.00%	0.00%	1	2.00

Q10 What information is valuable to you? (Mark all that apply)

Answered: 77 Skipped: 44



ANSWER CHOICES	RESPONSI	ES
Information on grants that might be relevant for my jurisdiction	85.71%	66
Examples of how other jurisdictions are addressing critical topics in the region (list from question 9)	64.94%	50
New research on critical topics (list from question 9)	38.96%	30
Information on trainings, conferences or workshops	46.75%	36
New economic, social or demographic data available for the region	41.56%	32
Information about projects the UMVRDC is working on	51.95%	40
UMVRDC programs and services available	61.04%	47
Other (please specify)	1.30%	1
Total Respondents: 77		

#	OTHER (PLEASE SPECIFY)	DATE
1	Information that is pertinent, cemetery care and improvement	12/2/2021 1:11 PM

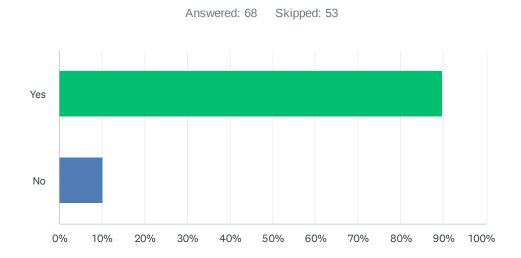
Q11 What case studies would you like to see? (e.g. pools, parks, playgrounds, childcare, housing, etc.) View current case studies

Answered: 39 Skipped: 82

#	RESPONSES	DATE
1	housing	12/21/2021 1:06 PM
2	The number of out of area people moving into a community.	12/21/2021 9:11 AM
3	Local sales tax options	12/20/2021 5:08 PM
4	Housing projects	12/16/2021 9:00 AM
5	playgrounds, broadband,	12/15/2021 4:05 PM
6	childcare, housing	12/14/2021 8:46 PM
7	Parks and trails	12/11/2021 11:44 AM
8	housing; day care	12/8/2021 12:41 PM
9	Playgrounds	12/8/2021 10:39 AM
10	Childcare, housing	12/7/2021 8:19 PM
11	Child care and housing	12/7/2021 4:15 PM
12	Moving utilities into the community that we don't have such as natural gas	12/7/2021 4:13 FW
13	Access to childcare	12/7/2021 3:21 PW
	Roads childcare	12/7/2021 2:31 PM 12/7/2021 1:45 PM
14		
15	childcare housing workforce development	12/7/2021 1:31 PM
16	Housing	12/7/2021 11:47 AM
17	Housing needs, economic development needs, childcare	12/7/2021 11:01 AM
18	Business Revitalization	12/7/2021 10:04 AM
19	Getting people to live and work here. And help new businesses get started.	12/7/2021 9:47 AM
20	Housing rehabilitation, Impact of in-home daycare	12/7/2021 9:43 AM
21	Housing rehabilitation which would incorporate a building inspector to make recommendations and how to fund the position.	12/7/2021 9:28 AM
22	Parks ,business redevelopment	12/7/2021 9:16 AM
23	housing	12/6/2021 2:23 PM
24	Childcare, Broadband	12/4/2021 1:33 PM
25	Funding for city warning sirens	12/3/2021 1:04 PM
26	Housing childcare	12/2/2021 7:30 PM
27	cemetery care and improvement	12/2/2021 1:11 PM
28	Childcare, pools	12/2/2021 12:08 PM
29	daycare solutions, creative and how traditional can be retained broadband/cable contracts how senior housing is attracting residents to assisted living	12/2/2021 11:59 AM
30	updated case studies, funding + repair upkeep of projects	12/2/2021 11:55 AM

2	2021 UMVRDC Annual Regional Survey	SurveyMonkey
31	housing issues	12/2/2021 11:30 AM
32	child care business development	12/2/2021 11:24 AM
33	Housing development	12/2/2021 10:55 AM
34	Housing	12/2/2021 9:58 AM
35	Childcare, housing development from city standpoint	12/2/2021 9:57 AM
36	demo sites; playgrounds; housing	12/2/2021 9:38 AM
37	Parks	12/2/2021 9:32 AM
38	Parks, Housing	12/2/2021 9:18 AM
39	Housing	12/2/2021 9:12 AM

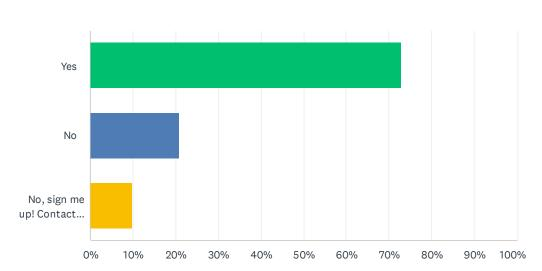
Q12 Would you like to see your community profile updated with the latest data? View current community profiles



ANSWER CHOICES	RESPONSES	
Yes	89.71%	61
No	10.29%	7
Total Respondents: 68		

Q13 Do you receive UMVRDC newsletters and emails via Constant Contact?

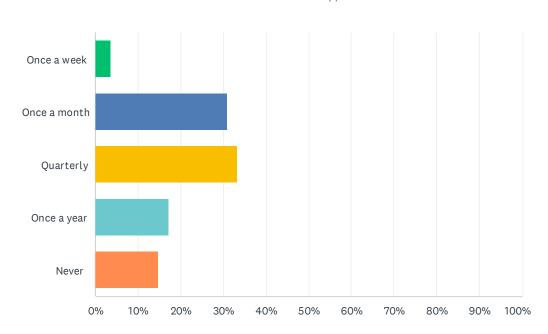




ANSWER CHOICES	RESPONSES	
Yes	72.84%	59
No	20.99%	17
No, sign me up! Contact jackie.sigdahl@umvrdc.org to sign up for our mailing list.	9.88%	8
Total Respondents: 81		

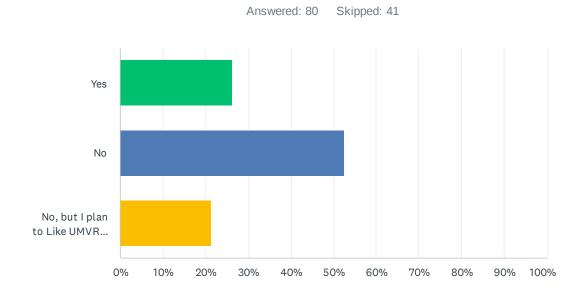
Q14 How often do you view the www.umvrdc.org website?





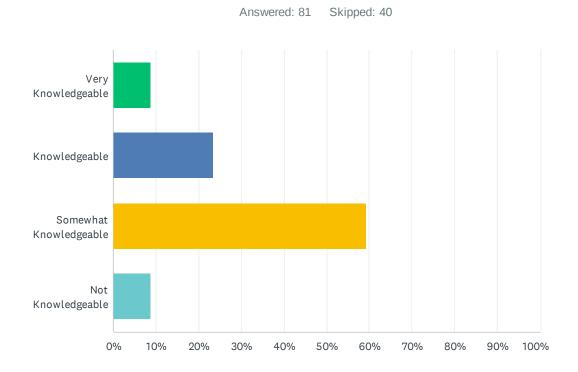
ANSWER CHOICES	RESPONSES	
Once a week	3.70%	3
Once a month	30.86%	25
Quarterly	33.33%	27
Once a year	17.28%	14
Never	14.81%	12
TOTAL		81

Q15 Do you like the UMVRDC on Facebook?



ANSWER CHOICES	RESPONSES	
Yes	26.25%	21
No	52.50%	42
No, but I plan to Like UMVRDC on Facebook	21.25%	17
TOTAL		80

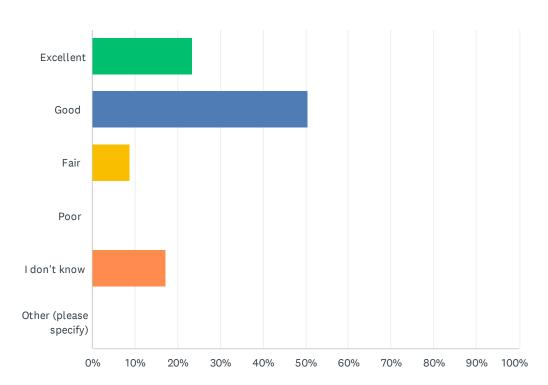
Q16 How knowledgeable are you of the UMVRDC and its programs and or services?



ANSWER CHOICES	RESPONSES	
Very Knowledgeable	8.64%	7
Knowledgeable	23.46%	19
Somewhat Knowledgeable	59.26%	48
Not Knowledgeable	8.64%	7
TOTAL		81

Q17 How would you rate the overall quality of services the UMVRDC provides?

Answered: 81 Skipped: 40

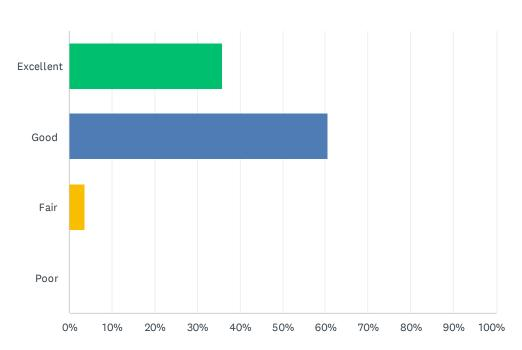


ANSWER CHOICES	RESPONSES	
Excellent	23.46%	19
Good	50.62%	41
Fair	8.64%	7
Poor	0.00%	0
I don't know	17.28%	14
Other (please specify)	0.00%	0
TOTAL		81

#	OTHER (PLEASE SPECIFY)	DATE
	There are no responses.	

Q18 How would you rate the effectiveness and professional capabilities of the UMVRDC staff?

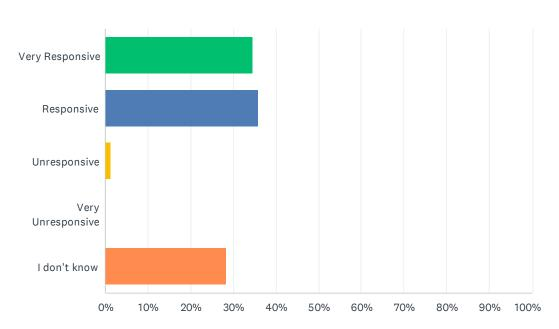




ANSWER CHOICES	RESPONSES	
Excellent	35.80%	29
Good	60.49%	49
Fair	3.70%	3
Poor	0.00%	0
TOTAL		81

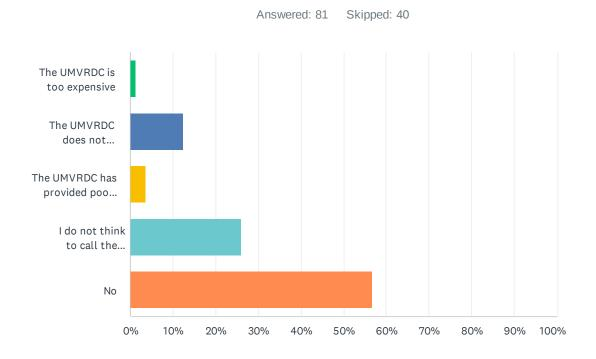
Q19 How responsive has the UMVRDC been to your questions, needs or calls?





ANSWER CHOICES	RESPONSES	
Very Responsive	34.57%	28
Responsive	35.80%	29
Unresponsive	1.23%	1
Very Unresponsive	0.00%	0
I don't know	28.40%	23
TOTAL		81

Q20 Has your jurisdiction chosen to hire a consultant, engineer or outside contractor to assist you with any of the projects from the list in question #9?



ANSWER CHOICES	RESPONSES	
The UMVRDC is too expensive	1.23%	1
The UMVRDC does not provide the service we were looking for	12.35%	10
The UMVRDC has provided poor service in the past	3.70%	3
I do not think to call the UMVRDC	25.93%	21
No	56.79%	46
TOTAL		81

Q21 What one thing could the UMVRDC offer to your jurisdiction that would be helpful in the coming year?

Answered: 26 Skipped: 95

#	RESPONSES	DATE
1	Updated list of new home/property owners and what is bringing them to Dawson.	12/21/2021 9:11 AM
2	Workforce data vs broadband capabilities. Would broadband improvements really help our continual population loss?	12/20/2021 5:08 PM
3	Grants for fixing roads	12/18/2021 12:36 PM
4	Housing	12/16/2021 9:00 AM
5	Help with drawing employees to our area, work with Businesses on highlights or profiles, of what they do and what they have to offer to new employees as well as to the community and other rpfile items	12/9/2021 8:33 AM
6	Help with CGB SRTS Planning Grant Application	12/8/2021 4:20 PM
7	none	12/8/2021 12:41 PM
8	Childcare study	12/7/2021 8:19 PM
9	Ordinance review and updates. Also new ordinances regarding property tidiness.	12/7/2021 4:15 PM
10	Promotion of roads that high have been on the schudule for years	12/7/2021 1:45 PM
11	Building inspection services	12/7/2021 11:47 AM
12	Not sure	12/7/2021 11:01 AM
13	Information	12/7/2021 9:16 AM
14	Any type of housing assistance/studies	12/6/2021 2:23 PM
15	I am not sure, if there is a lot the RDC can do for rural townships. There aren't many businesses in the country other than farming.	12/4/2021 1:33 PM
16	Help with more daycares in the area	12/3/2021 12:17 PM
17	As a new County Coordinator, I plan to learn more of what UMVRDC offers as I feel it is an underutilized resource in our County.	12/2/2021 1:15 PM
18	rural cemetery care and improvement	12/2/2021 1:11 PM
19	Project collaboration across the region. Updating all on what is working where.	12/2/2021 12:08 PM
20	Not sure, our council tackles issues as they come up, not proactively	12/2/2021 11:59 AM
21	I think eastern Swift county is due for a housing study	12/2/2021 10:23 AM
22	Help with improving housing	12/2/2021 9:58 AM
23	advice on which grants to pursue	12/2/2021 9:57 AM
24	Helping with our demo site issue	12/2/2021 9:38 AM
25	In the future we would possibly look to the UMVRDC to provide some economic development services for the County. I am unsure of the cost of logistics behind this.	12/2/2021 9:18 AM
26	Anything to help with better broadband.	12/2/2021 9:12 AM

Q22 Can you offer any suggestions on how the UMVRDC can improve services?

Answered: 16 Skipped: 105

#	RESPONSES	DATE
1	Be more present.	12/21/2021 9:11 AM
2	Marketing of the good work you are doing. I am not enrolled in a newsletter so that may just be a me issue.	12/9/2021 8:33 AM
3	no	12/8/2021 12:41 PM
4	No	12/7/2021 4:15 PM
5	None, has high quality already	12/7/2021 1:45 PM
6	See above	12/7/2021 11:47 AM
7	Info on what services the UMVRDC provides and who to contact	12/7/2021 11:01 AM
8	I'm still amazed how my people don't know about you and what you can do for them. We need to find more ways to get the word out.	12/7/2021 9:47 AM
9	no	12/7/2021 9:36 AM
10	No	12/7/2021 9:16 AM
11	The staff is doing a great job. I don't have any suggestions.	12/4/2021 1:33 PM
12	Don't know enough to suggest.	12/2/2021 12:08 PM
13	Possibly send a summary of services offered, with examples, to townships in the area.	12/2/2021 11:42 AM
14	grant writing help sessions	12/2/2021 9:57 AM
15	Getting out there what services they do. I don't always think about it until something comes up.	12/2/2021 9:38 AM
16	You are doing a great job.	12/2/2021 9:18 AM

Q23 What is the UMVRDC best at?

Answered: 20 Skipped: 101

#	RESPONSES	DATE
1	Grant Writing	12/21/2021 1:06 PM
2	Marketing. I wish Dawson would see the value in this and utilize this more.	12/21/2021 9:11 AM
3	Jackie is wonderful!	12/18/2021 12:36 PM
4	Calaberation	12/16/2021 9:00 AM
5	Having dedicated staff and looking out for the communities they serve.	12/9/2021 8:33 AM
6	????	12/8/2021 12:41 PM
7	Information	12/7/2021 4:15 PM
8	Helping in funding for low income and some businesses	12/7/2021 3:21 PM
9	Friendly services always willing to help when possible!!	12/7/2021 1:45 PM
10	Small cities	12/7/2021 11:47 AM
11	Meander	12/7/2021 11:01 AM
12	I think that overall you do a great job. Everyone that I've talked to that you worked with has been very happy.	12/7/2021 9:47 AM
13	Many positive aspects	12/7/2021 9:16 AM
14	Grants and staying knowledgeable on current issues	12/6/2021 2:23 PM
15	I think the RDC is doing a great job at everything, but especially with the revolving loan fund.	12/4/2021 1:33 PM
16	Very responsive and available. Has the region's best interests in mind. I think they are good convenes too.	12/2/2021 12:08 PM
17	Information. UMVRDC provides statistics very well.	12/2/2021 11:59 AM
18	Grant assistance	12/2/2021 11:42 AM
19	providing information	12/2/2021 9:57 AM
20	Working hard at every project you take on.	12/2/2021 9:18 AM

Q24 Would you like to provide any additional comments?

Answered: 12 Skipped: 109

#	RESPONSES	DATE
1	no	12/8/2021 12:41 PM
2	No	12/7/2021 4:15 PM
3	Keep up the service your providing!! Excellent job!!!	12/7/2021 1:45 PM
4	No	12/7/2021 11:47 AM
5	No	12/7/2021 11:01 AM
6	I am not extremely on top of all the UMVRDC has to offer, but will do some research so I am more in the know. Thanks for all you do!	12/7/2021 10:04 AM
7	Keep up the great work!!	12/7/2021 9:47 AM
8	No	12/7/2021 9:16 AM
9	I'm just learning about UMVRDC. Sherri Broderius designated me to do this survey and be involved with you!	12/3/2021 12:17 PM
10	UMVRDC is a valuable regional partner.	12/2/2021 12:08 PM
11	#20 made me answer it to submit the survey but none of the answers apply so please disregard.	12/2/2021 10:23 AM
12	I am not on Facebook, so I cannot follow. Twitter is the only social media site I use.	12/2/2021 9:33 AM